

Enterprise SD-WAN router for Medium Branches



# Balance 310X

## Affordable High Performance

The Balance 310X uses all GE ports and offers a routing throughput of 2.5 Gbps. It provides all the connectivity needed to support small and medium sized business operations.





## Unbreakable Connectivity with LTE

The Balance 310X provides built-in LTE for seamless failover. Patented SpeedFusion technology combines multiple connections for jitter-free calls and high-speed transfers.

# Rugged Industrial-Grade Design

The Balance 310X has a fanless design and a wide temperature range. Drop it into demanding environments and run it for years without worry.





## Scalable Management

The Balance 310X comes with the InControl central management system. Easily centralise firewall rules, outbound policy, VLAN, device configurations and more.






### **SPECIFICATIONS**

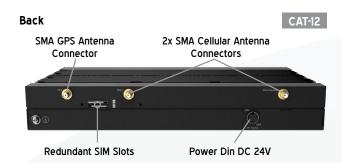
- WAN Interface: 1x Embedded LTEA-PRO Modem with Redundant SIM Slots, 2x 10/100/1000M Ethernet, 2x USB 2.0 Interface
- LAN Interface: 9x 10/100/1000M Ethernet
- Router Throughput: 2.5 Gbps
- PepVPN Throughput (No Encryption): 600 Mbps
- PepVPN Throughput (256-bit AES): 500 Mbps
- Cellular Data Rate@ (Downlink/Uplink):
  CAT 12: 600 Mbps/150 Mbps, CAT 18: 1.2 Gbps/150 Mbps
- Recommended Users: 50-500
- Cellular and GPS Antenna Connector:
  2x SMA Antenna Connectors (for CAT-12)
  4x SMA Antenna Connectors (for CAT-18)

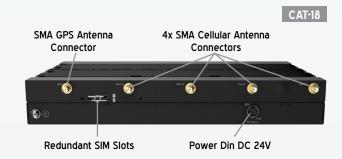
1x SMA GPS Antenna Connector

- Power Input: Power Din DC: 12V 30V
- Power Consumption: 30W (max.)
- Dimensions: 43 x 292 x 177 mm
- Weight: 3.3 kg
- Operating Temperature: -40° 65°C
- Humidity: 15% 95% (non-condensing)
- Certifications: FCC, CE, RoHS
- Warranty: 1-Year Limited Warranty
- Package Content: Balance 310X, 1x PSU 24V 2.5A (ACW-647), 2x or 4x LTE/5G Antennas (ACW-234), 1x GPS Antenna (ACW-232), Ear L-Mounts kit (ACW-513), Rubber Foot Pad Set, Grounding Cable









Theoretical maximum data rates



# **Expansion Module for B310X**



## **SPECIFICATIONS**

- Interface: 1x Embedded Cellular Modems with Redundant SIM Slots
- Antenna Connectors: 4x SMA Antenna Connectors, 1x SMA GPS Antenna Connector
- 5G Cellular Data Rate\* (Downlink / Uplink): CAT-18: 1.2 Gbps/150 Mbps
- Dimensions: 22 x 292 x 88 mm
- Weight: 1 kg



### ORDERING INFORMATION

Product Code	Carrier / Category	Embedded Modems	4G Bands	3G Bands
BPL-310X-LTEA-K-T	Global / CAT-12	1	B1, B2, B3, B4, B5, B7, B8, B9, B12, B13, B18, B19, B20, B26, B28, B29, B30, B32, B41, B42, B43, B46, B48, B66	B1, B2, B4, B5, B6, B8, B9, B19
BPL-310X-GLTE-G-T	Global / CAT-18	1	B1, B3, B25(B2), B66(B4), B26(B5/B18/B19), B7, B8, B12(17), B13, B14, B20, B28, B29, B30, B32, B71, B38, B39, B40, B41, B42, B43, B46, B48	B1, B2, B4, B5(B19), B8
EXM-310X-GLTE-G (Expansion Module for B310X with 1x LTE-A Pro CAT-18 modem)	Global / CAT-18	1	B1, B3, B25(B2), B66(B4), B26(B5/B18/B19), B7, B8, B12(17), B13, B14, B20, B28, B29, B30, B32, B71, B38, B39, B40, B41, B42, B43, B46, B48	B1, B2, B4, B5(B19), B8

#### **FEATURE ADD-ON**

<b>Product Code</b>	Description	
SFN-LC-30	Up to 30 SpeedFusion Peers License Key for Balance 310X	

## Why Rising Connection is using equipment designed and built by Peplink?

- Industry leader in both ISP & Data Bonding across multiple technology platforms
- Reliable hardware from entry level professional equipment through to advanced Enterprises solutions
- Worldwide supported and local support here in Australia by fully trained technicians
- Reliable and secure redundancy paths for mission critical sites
- Designed for maximum possible business uptime

This demonstrates to Rising Connection that you will have the Quality, Reliability and Product Support.

PO Box 4107 Carlton NSW 2218 E-mail: info@risingconnection.com.au www.risingconnection.com.au ABN 50 161 068 042