


Balance 2500 EC



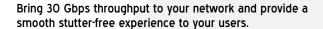
Edge Computing at Its Peak









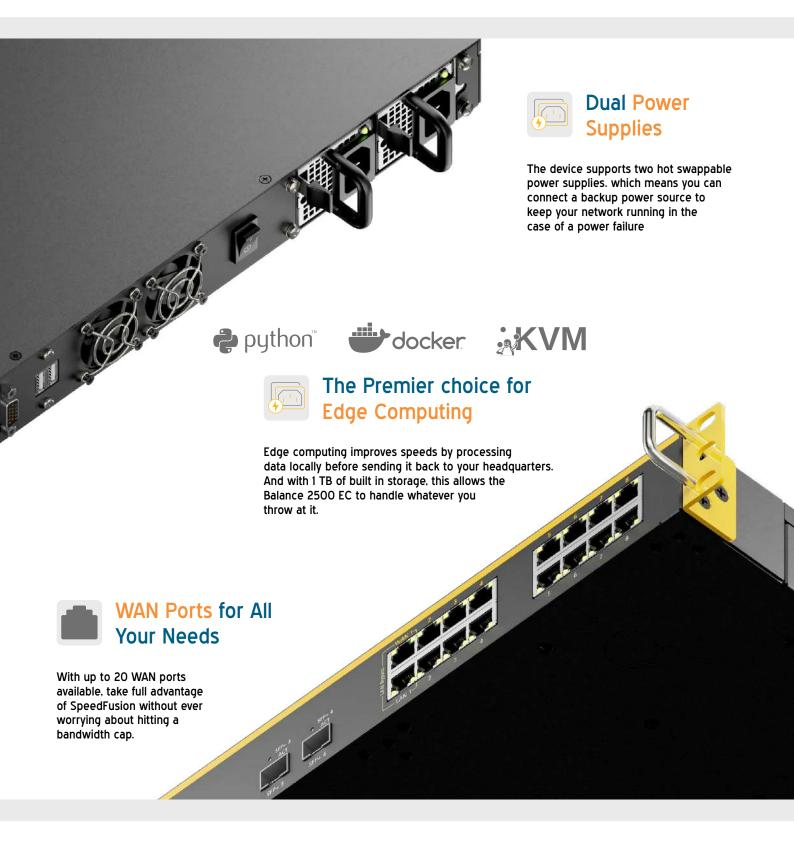




The Balance 2500 EC is made to easily support over 10000 concurrent users. Provide connection to an entire region with a single device.

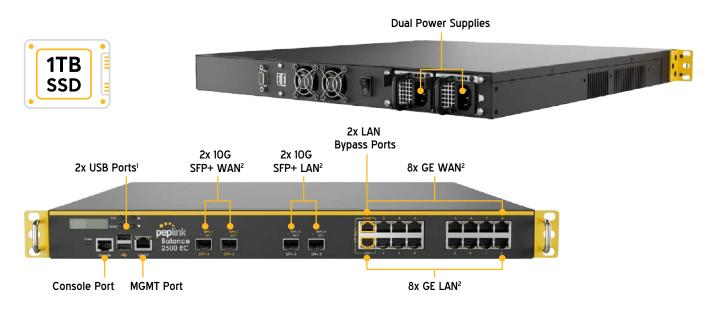












SPECIFICATIONS

- WAN Interface: Up to 16 (GE)², Up to 4x 10G SFP+², 1x USB Interface
- LAN Interface: Up to 16 (GE)2, Up to 4x 10G SFP+2
- Router Throughput: 30 Gbps
- SpeedFusion VPN Throughput: No Encryption 4 Gbps, 256-bit AES - 4 Gbps
- Recommended Users: 10000 20000+
- Number of SpeedFusion VPN Peers: 4000
- Maximum Number of AP Supported: 1500
- SpeedFusion Features: Hot Failover, WAN Smoothing, Bandwidth Bonding
- Central Management: InControl
- Drop-In Mode: Yes
- High Availability: Yes
- Content Filtering: Full
- Pepwave AP Series Management: Yes
- Remote AP & Multiple Config Profiles Management: Yes

- LAN Bypass: Yes
- Remote User Access: Yes
- LACP (802.3ad) NIC Bonding: Yes
- Dual Hot Swap Power Supply: Yes
- 1U Rack-mount: Yes
- ower Input: AC Input 100V 240V
- Power Consumption: 65W (nominal), 150W (max.))
- Dimensions: 438 x 470 x 44 mm
- Weight: 8.7 kg
- Operating Temperature: 0°- 40° C
- Humidity: 10% to 90% (non-condensing)
- Certifications: FCC, CE, RoHS
- Warranty: 1-Year Limited Warranty
- Package Content: 1x Balance 2500 EC, 2x Power Cords, 2x Rack Unit Rails, 1 Pair of Mounting Brackets

The power switch, VGA port & USB ports at the back of the device are disabled.

^{1. 1} Only one USB WAN port can be used at a time.

^{2. 2} SFP+ 1&2 and WAN 1-8 are configured as WAN ports; SFP+ 3&4 and LANI-8 are configured as LAN ports by default, configuration is changeable on the Web Admin.



ORDERING INFORMATION

Product Code	Description
BPL-2500-EC	Balance 2500 EC, 1TB SSD

FEATURE ADD-ON

Product Code	Description
SVL-730	EssentialCare (I-Year) for Balance 2500 EC
SVL-612	EssentialCare (2-Year) for Balance 2500 EC
PSC-190	SmartCare (I-Year) for Balance 2500 EC
PSC-390	SmartCare (3-Year) for Balance 2500 EC